TRIAGE 17

Dott. Paolo Corsetti SC di Cardiologia Ospedale Martini ASLTo1 - REGIONE PIEMONTE



GREAT INNOVATIONS IN CARDIOLOGY 6TH JOINT MEETING WITH MAYO CLINIC

Turin 14TH-15TH October 2010

LOCATION CAST



- "Camillo Golgi Hospital", one of the seven hospitals in a metropolitan area with a population of 750.000 units.
- 275 hospital places but not a CathLab (SPOKE Hospital)
- An **Emergency Department** with 80.000 accesses at year. 5 places in Coronary Care Unit; 12 sub-intensive cardiologic places.
- 2 HUB Hospital with CathLab (15 minutes far away).













PROLOGUE 5.30 pm

A 73 years old woman, diabetic, with history of hypertension and COPD.

Forty days before she had an acute hemorrhagic gastritis.

Three years before she had an acute pancreatitis.





From one hour she has epigastric pain, vomiting, profuse sweating and palpitations.

Transfered by 118 (911) in the triage area of "Camillo Golgi" at 5:45 pm in a freezing winter day.

TRIAGE AREA



Triage Nurse

First evaluation

- Arterial pressure 100/60 mmHg
- Heart rate105 bpm
- Respiratory rate 20/min
- Oxigen saturation 91%
- Pain rate 4/10 NRS
- ECG normal

Triage code: YELLOW

Measures

- Nursing room observation
- Oxigen 2 It/min

Time to medical evaluation: fifteen minutes


EMERGENCY DEPARTMENT




EMERGENCY ROOM








FIRST MEDICAL CONSULTING ROOM




First Internist

Since four hours he is visiting a lot of patients seating in triage area. At that moment: two yellow codes, five green codes, six white codes.

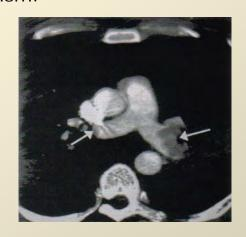


EMERGENCY ROOM




Second Internist

Since twenty minutes she is performing a cardio-pulmonary resuscitation in a 61 years old man affected by massive pulmonary embolism.



Hospital ambulance engaged for a non-emergency medical transportation.


NURSING ROOM



First Internist

He is visiting our patient.

NURSING ROOM SITUATION



EMERGENCY ROOM



Second Internist

The patient with pulmonary embolism died.

The doctor is talking with patient's family in a very nervous situation.

Due by a net fault, all laboratory tests will arrive thirty minutes late.

Avarage for green code 35 minutes. Average for white code 55 minutes.

FIRST MEDICAL CONSULTING ROOM




Second Internist

Police escort a 37 years old mental diseased man that attacked a woman walking along the street, wounding her at face.

TRIAGE

Two new yellow codes; three green codes.



NURSING ROOM



First Internist

Our patient suffers from addominal pain and is diffusely sweating.

- Arterial pressure 100/55 mmHg
- Heart rate 110 bpm
- Oxigen saturation 95%

Treatment

- Pantoprazole 40 mg iv
- Tramadol100 mg iv
- IV fluids
- Liver function tests, CBC, troponin
- Abdominal ultrasound

EMERGENCY ROOM



First and second Internist


They assess together the young woman in coma.

Treatment

- IV fluid
- CT brain
- Neurologic consultation

Patient's relatives crowd in the Emergency Department. Only an intervention of the Internal Security restores order.

NURSING ROOM



NR Nurse


Our patient's conditions are worsening:

- increasing epigastric pain
- cold and sweaty skin
- arterial pressure 90/40
- heart rate 125 bpm
- oxigen saturation 92%

Treatment

- Second ECG (6:50 pm)
- Cardiologic alert

NURSING ROOM



First Internist
Second clinical evalutation

- T3
- pulmonary rales
- cardiac shock

RED CODE => EMERGENCY ROOM

Laboratory tests

- Hb 9,2 g/dL
- Liver function normal
- Creatinine 1,7 mg/dL
- Troponin T 0,07 mcg/L
- Glycemia 216 mg/dL

EMERGENCY ROOM



Cardiologist

Electrocardiogram

Sinus tachycardia. Acute infero-lateral myocardial infarction.

Echocardiography

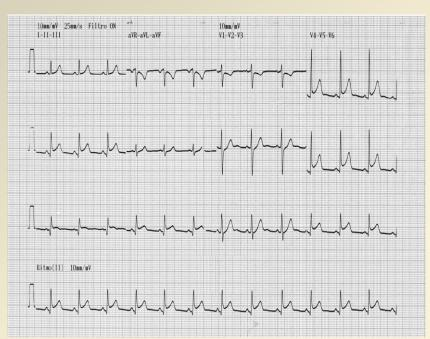
Septal ipo-akinesia. Inferior and infero-lateral akinesia. Low ejection fraction.

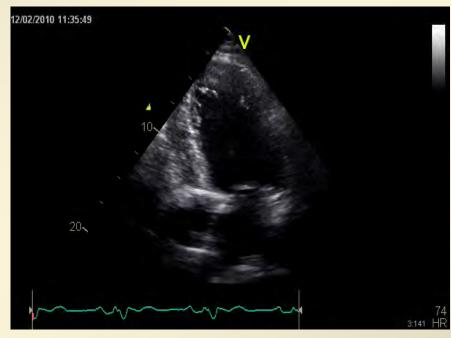
Clinical evalutation

- Arterial pressure 85/45 mmHg
- Heart rate 120 bpm
- Oxigen saturation 90%

7:00 pm

EMERGENCY ROOM





Treatment 's choises

- No lithic therapy
- Dopamine 15 mcg/kg/min
- Acetylsalicylic acid 250 mg iv
- Clopidogrel 600 mg po



HUB hospital with CathLab

- Immediate patient's transfert
- Stand-by for urgent procedure

From TRIAGE: growing discontent for lenghten of waiting time.

CONSULTING ROOM



First Internist

He is visiting a man, returned from Venezuela three days before, suffering from mild confusion, fever, stiff neck (triage code: YELLOW).

EMERGENCY ROOM



Second Internist

31 years old woman in coma: brain TC highlights a subarachnoid hemorrage.

 Transfert to Neurosurgery



Cardiologist

- No ambulance available from 118 to at least thirty minutes.
- No hospital ambulance (back from HUB Hospital). Arrival time: 15 minutes.
- Our patient's clinical state: critical.

7:35 PM. AMBULANCE GOES TOWARDS HUB HOSPITAL'S CATHLAB

HOSPITAL HUB



CathLab

8:05 pm

- Arterial pressure 85/45 mmHg
- Heart rate 120 bpm
- Oxigen saturation 91%
- ECG Acute STEMI infero-lateral

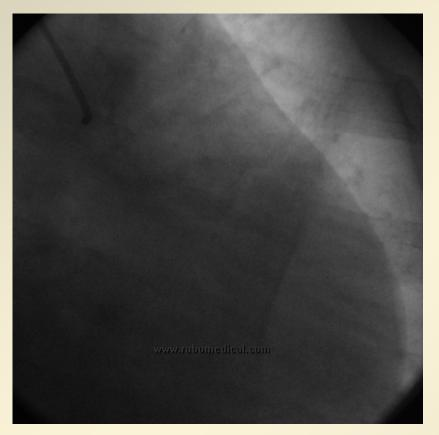


Heamodynamist

8:20 pm

- IABP
- Stop dopamine
- Heparin 3.000 UI iv

CATHLAB





8:40 pm Coronary angiography is complete

8:50 pm. After an eptifibatide iv bolus a PTCA has started.









