







LVAD

Cardiac surgeon

Dott. Matteo Attisani

Cardiac Surgery
Department of Cardiovascular and Thoracic surgery
Heart and Lung Transplantation Programme
University of Turin - Italy

PROFILE-LEVEL	Official Shorthand	General time frame for support	Treatment
INTERMACS LEVEL 1	"Crash and burn"	Hours	•Short-term VAD
INTERMACS LEVEL 2	"Sliding fast"	Days to week	•Long-term
INTERMACS LEVEL 3	Stable but Dependent	Weeks	LVAD
INTERMACS LEVEL 4	"Frequent flyer"	Weeks to few months, if baseline restored	•Medical therapy
INTERMACS LEVEL 5	"Housebound"	Weeks to months	*Conventional surgery*HTx waiting list
INTERMACS LEVEL 6	"Walking wounded"	Months, if nutrition and activity maintained	•Mitraclip?? •Cardioband??
INTERMACS	Advanced Class III		

Importance of the RV

 We do NOT have great solution for long-term RV MCS (RVAD)





Progressive RV dysfunction causes end-organ damage (irreversible?)


Venous Congestion = Inflammation & Oxidative Stress





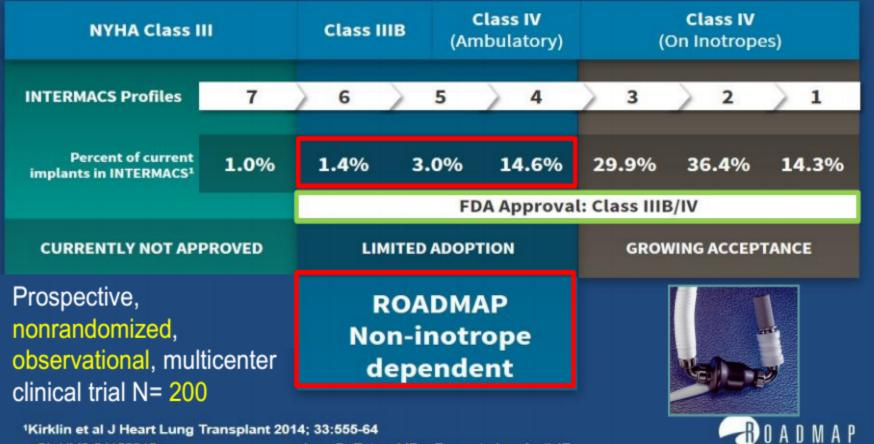
NOT OHT /LVAD candidate







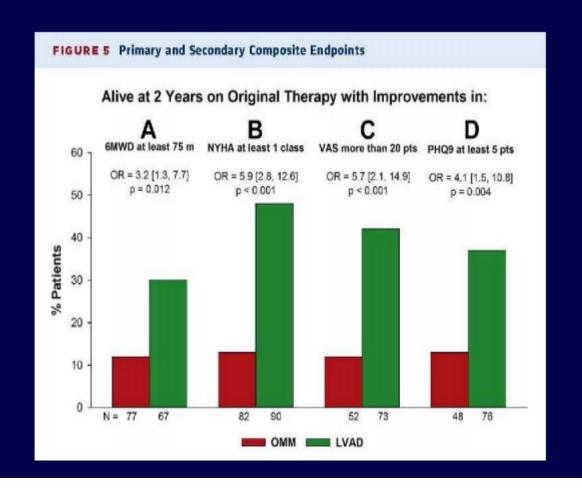
Can we safely and effectively treat less sick non-inotrope dependent patients?



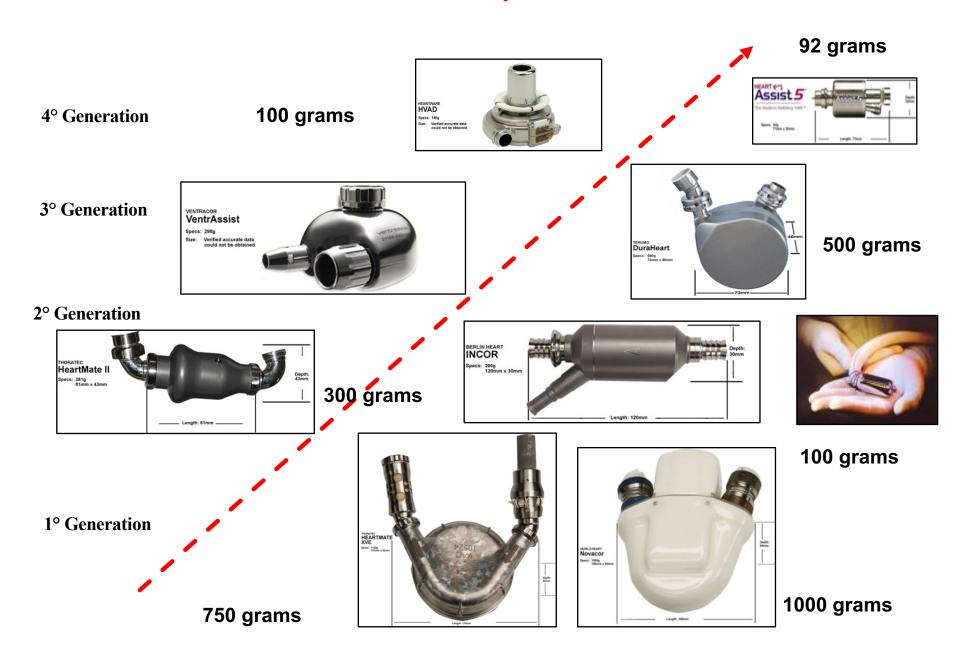
GL-HM2-04150215

Jerry D. Estep, MD - Presented on April 17

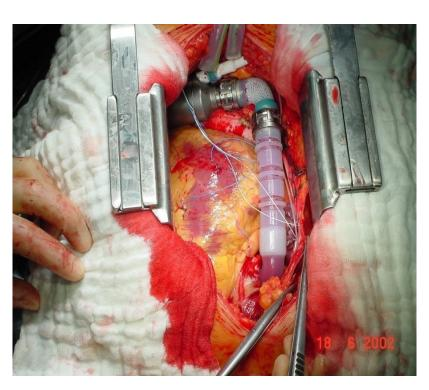
Improved 6MWT, NYHA, QOL and Depression in LVAD Patients



Largest to smallest ...in ten years...



Ten years ago.....Implantation



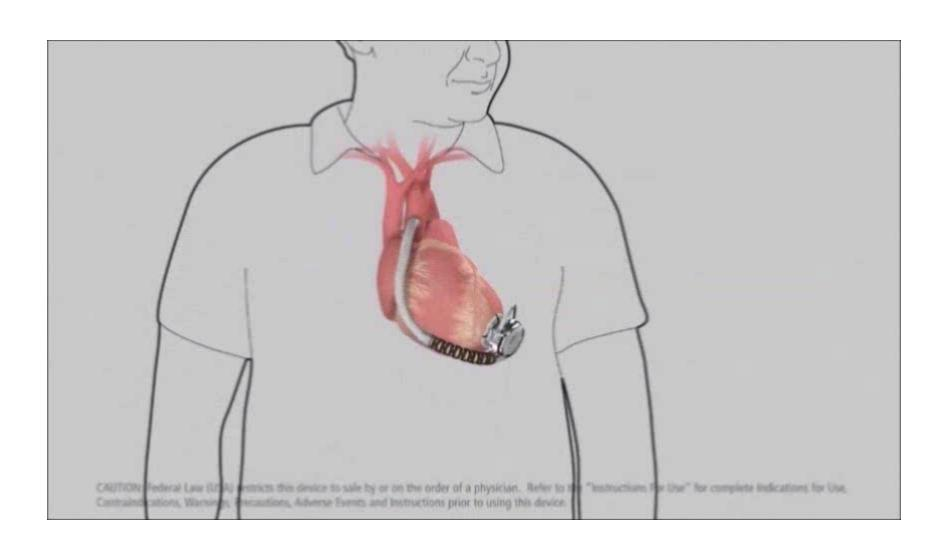


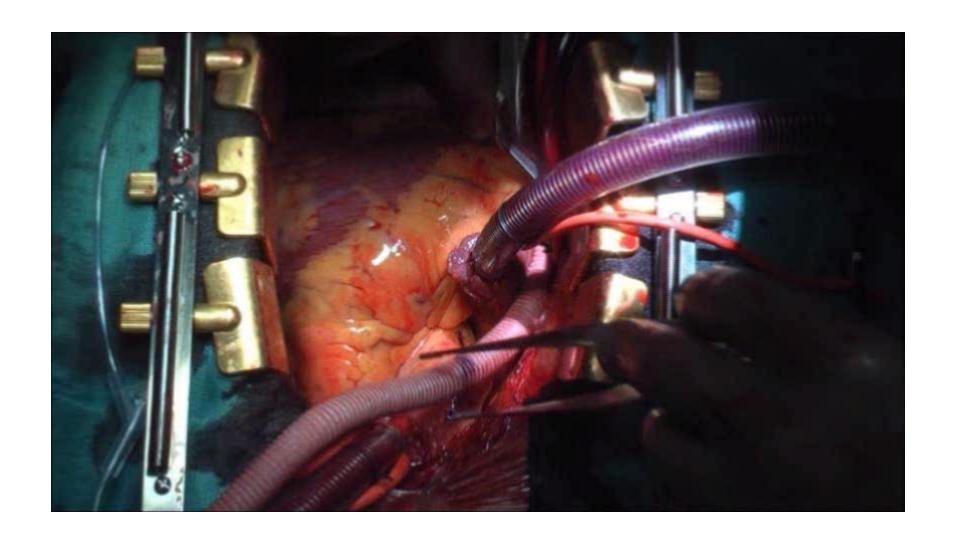
Heartware LVAD



HeartWare® Ventricular Assist System

CAUTION: Federal Law (USA) restricts this device to sale by or on the order of a physician. Refer to the "Instructions For Use" for complete Indications for Use, Contraindications, Warnings, Precautions, Adverse Events and Instructions prior to using this device.



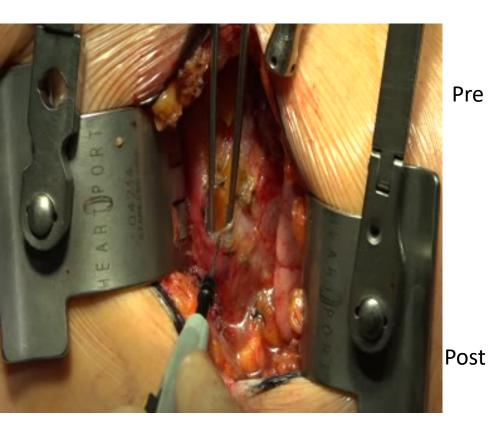


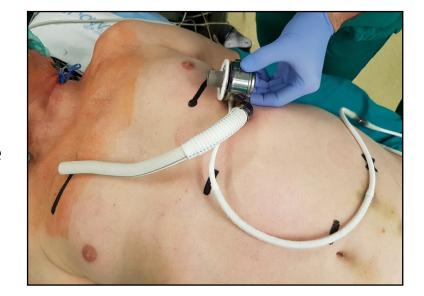
Heartmate 3 LVAD





Minimally Invasive HM3 LVAD Off pump implantation

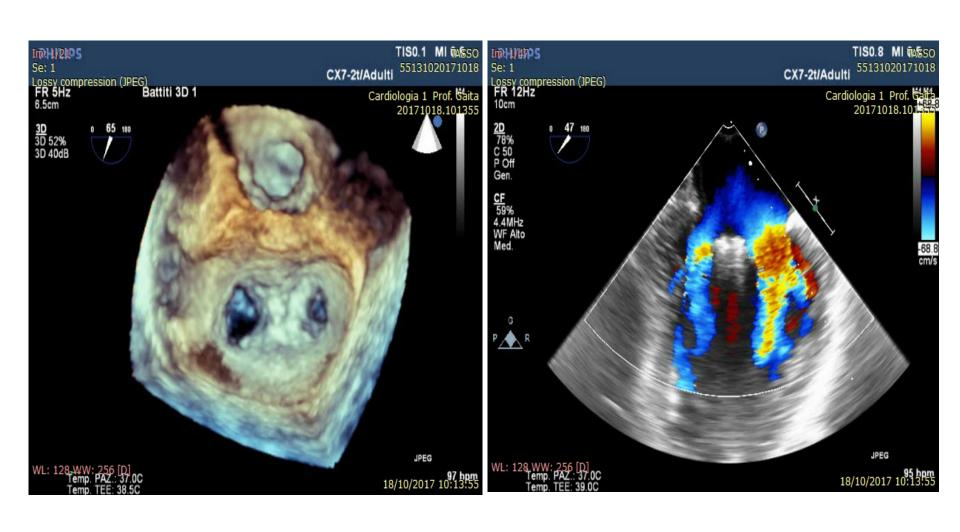






Mitral valve stenosis after Mitraclip implantation

1 or 2 clips makes the difference!!



LVAD HM3 minimally invasive implantation Mitraclip removal through torachotomy approach



The impact of MITRACLIP on LVAD therapy

Underestimation of mitral stenosis for low Cardiac Index


Residual moderate mitral regurgtation (mitral leaflets damage during operation)

Reduced LV unloading

Reversibility of pulmonary hypertension in BTC strategy?

MITRACLIP

Percoutaneous repair



Better Quality of life

INVASIVE PROCEDURE? long-term survival?



Irreversible alteration of normal anatomy